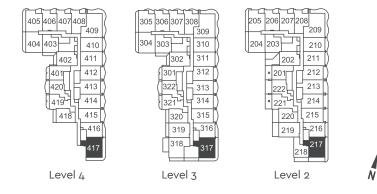
## **2A**

UNIT TYPE: 2 BEDROOM
SUITE AREA: 768 sq.ft.
OUTDOOR AREA: 154-255 sq.ft.
TOTAL AREA: 922-1,023 sq.ft.









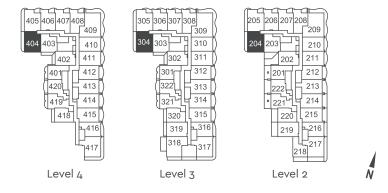


# **2B**

UNIT TYPE: 2 BEDROOM SUITE AREA: 719 sq.ft. OUTDOOR AREA: 131 sq.ft. TOTAL AREA: 850 sq.ft.





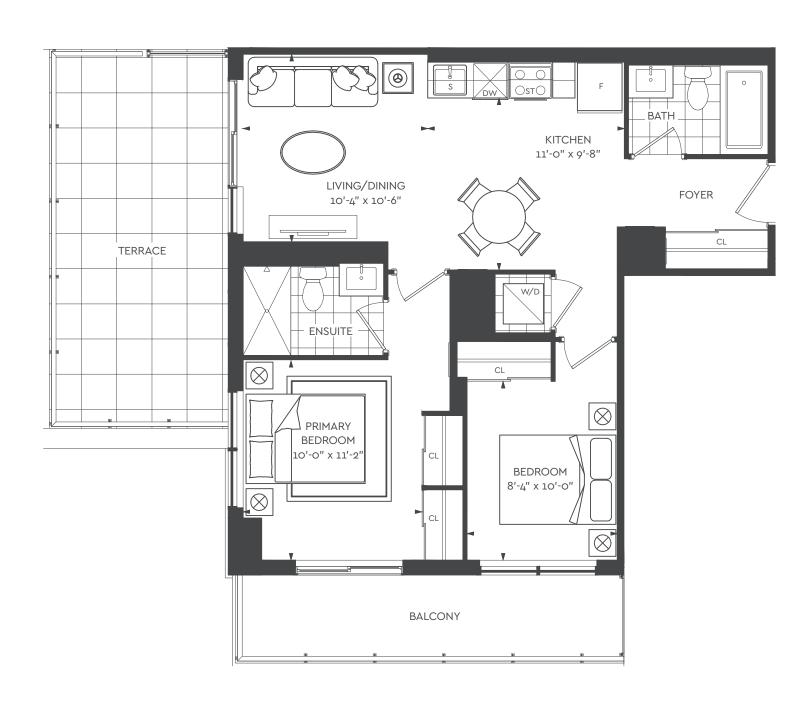


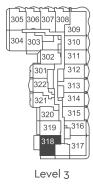


# 2C

UNIT TYPE: 2 BEDROOM SUITE AREA: 770 sq.ft. OUTDOOR AREA: 278 sq.ft. TOTAL AREA: 1,048 sq.ft.









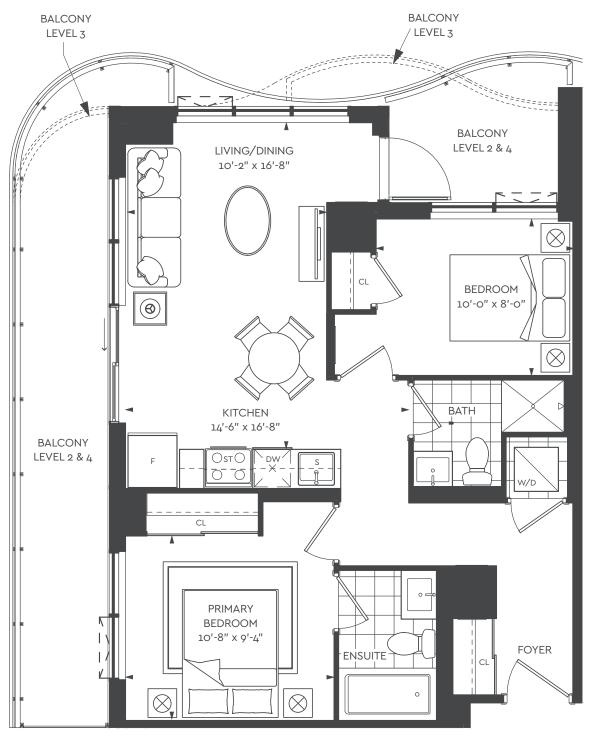


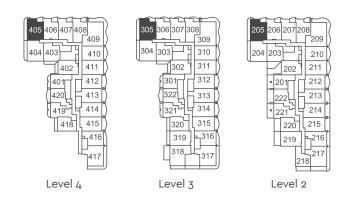
Without limiting the generality of the terms and conditions of the agreement of purchase and sale, Purchasers are advised that all prices, figures, sizes, plans, specifications and information, including without limitation the size, location, design and layout of windows, doors, walls, fixtures, closets, structures, appliances (if any), and the balcony are subject to change without notice to the Purchaser in order to comply with site conditions, municipal or governmental, structural, or architectural requirements, or for any reason at the sole, unfettered and absolute discretion of the Vendor. Units on lower floors may have less floor space act due to thicker structural members, mechanical rooms, etc. while units on higher floors may have worse floorspace. Bulkheads may not be shown on this plan and may be located in areas of the Unit as required for venting and mechanical systems. All areas and stated dimensions are approximate. Actual usable floor space, living area and square footage may vary from stated floor area. All illustrations are artist's concept only. Furniture is depicted for illustration purposes only & are not included. The unit shown may be the reverse of the unit purchased. The exact location of any balcony (if applicable) in relation to the unit layout may differ from that shown. The locations of the building and units shown are approximate only and are subject to change without notice to the Purchaser. E. & O.E. OCTOBER 2022

## **2D**

UNIT TYPE: 2 BEDROOM
SUITE AREA: 721 sq.ft.
OUTDOOR AREA: 198–211 sq.ft.
TOTAL AREA: 919–832 sq.ft.







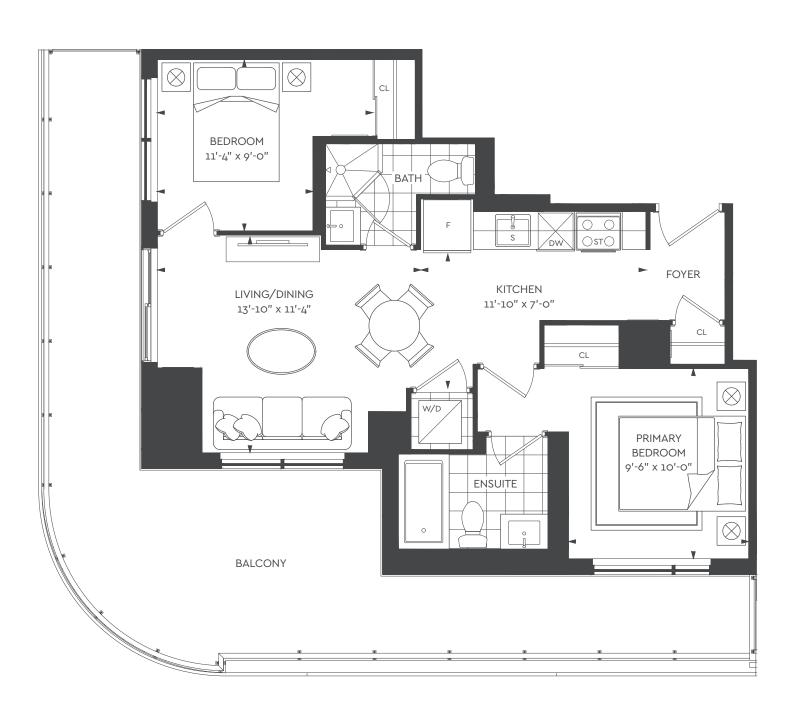




# **2E**

UNIT TYPE: 2 BEDROOM SUITE AREA: 692 sq.ft. OUTDOOR AREA: 347 sq.ft. TOTAL AREA: 1,039 sq.ft.







Level 6



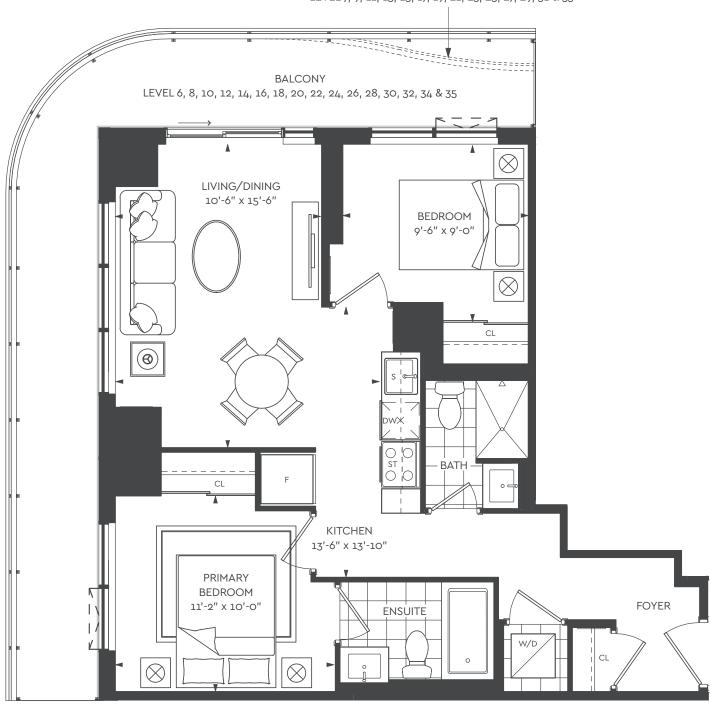


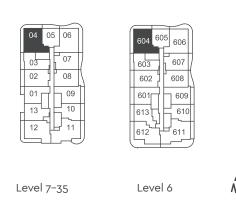
## **2F**

UNIT TYPE: 2 BEDROOM
SUITE AREA: 733 sq.ft.
OUTDOOR AREA: 220-231 sq.ft.
TOTAL AREA: 953-964 sq.ft.



BALCONY LINE LEVEL 7, 9, 11, 13, 15, 17, 19, 21, 23, 25, 27, 29, 31 & 33







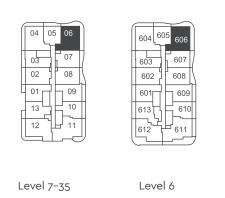
## **2G**

UNIT TYPE: 2 BEDROOM
SUITE AREA: 733 sq.ft.
OUTDOOR AREA: 271–313 sq.ft.
TOTAL AREA: 1,004–1,046 sq.ft.



#### BALCONY LEVEL 7, 9, 11, 13, 15, 17, 19, 21, 23, 25, 27, 29, 31 & 33







**FOYER** 

# **2H**

UNIT TYPE: 2 BEDROOM SUITE AREA: 756 sq.ft.
OUTDOOR AREA: 218 sq.ft.
TOTAL AREA: 974 sq.ft.







Level 7-28

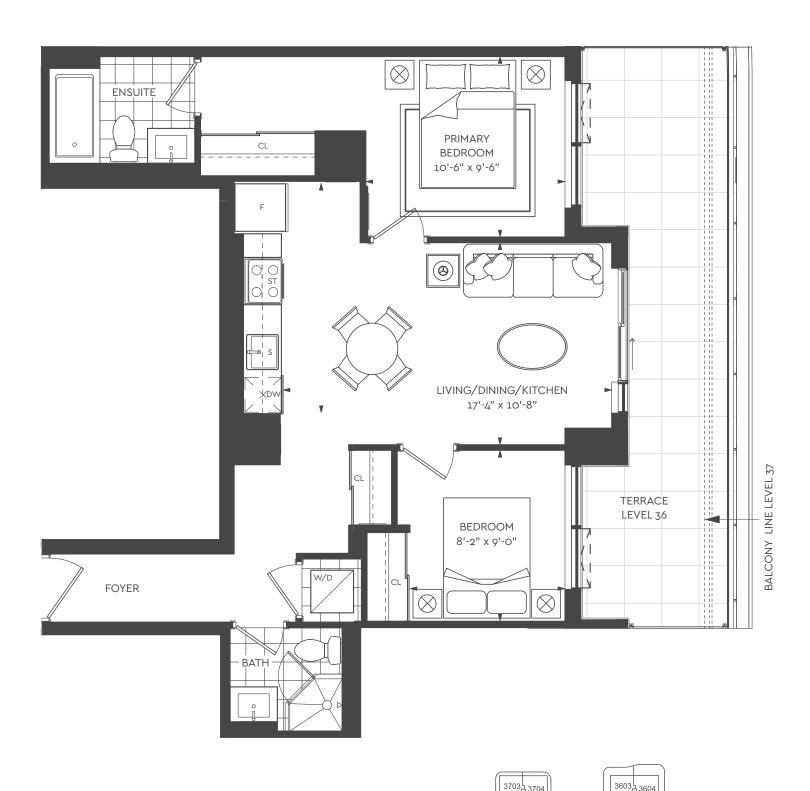




**2**J

UNIT TYPE: 2 BEDROOM
SUITE AREA: 812 sq.ft.
OUTDOOR AREA: 169-204 sq.ft.
TOTAL AREA: 981-1,016 sq.ft.







Without limiting the generality of the terms and conditions of the agreement of purchase and sale, Purchasers are advised that all prices, figures, sizes, plans, specifications and information, including without limitation the size, location, design and layout of windows, doors, walls, fixtures, closets, structures, appliances (if any), and the balcony are subject to change without notice to the Purchaser in order to comply with site conditions, municipal or governmental, structural, or architectural requirements, or for any reason at the sole, unfettered and absolute discretion of the Vendor. Units on lower floors may have less floor space act due to thicker structural members, mechanical rooms, etc. while units on higher floors may have worse floorspace. Bulkheads may not be shown on this plan and may be located in areas of the Unit as required for venting and mechanical systems. All areas and stated dimensions are approximate. Actual usable floor space, living area and square footage may vary from stated floor area. All illustrations are artist's concept only. Furniture is depicted for illustration purposes only & are not included. The unit shown may be the reverse of the unit purchased. The exact location of any balcony (if applicable) in relation to the unit layout may differ from that shown. The locations of the building and units shown are approximate only and are subject to change without notice to the Purchaser. E. & O.E. OCTOBER 2022

3702

Level 37

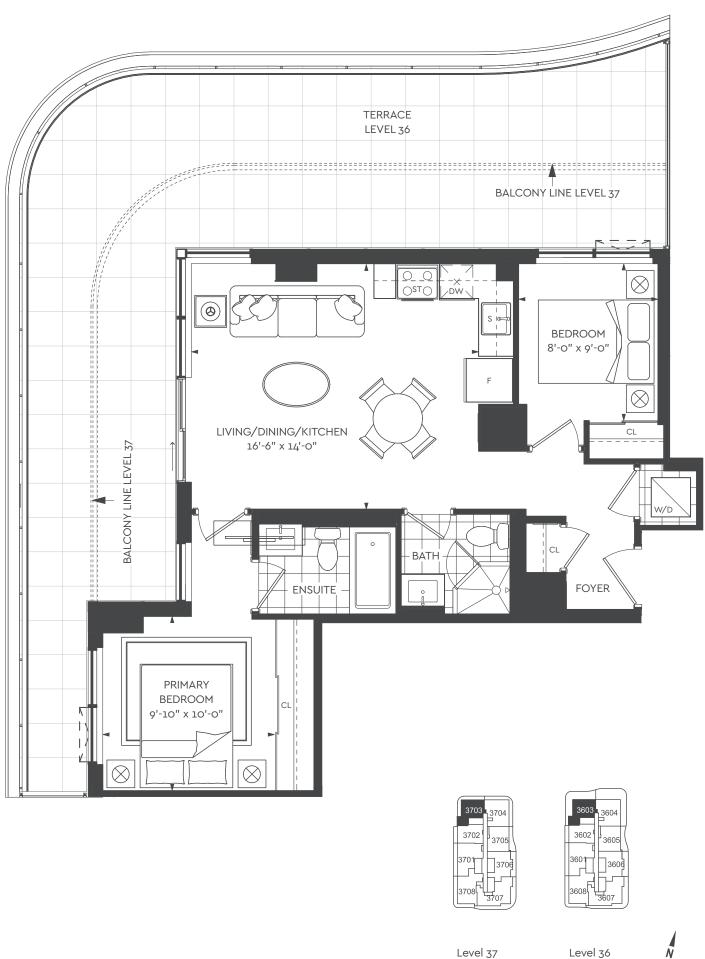
3602

Level 36

# **2**K

UNIT TYPE: 2 BEDROOM
SUITE AREA: 768 sq.ft.
OUTDOOR AREA: 228-572 sq.ft.
TOTAL AREA: 996-1,340 sq.ft.





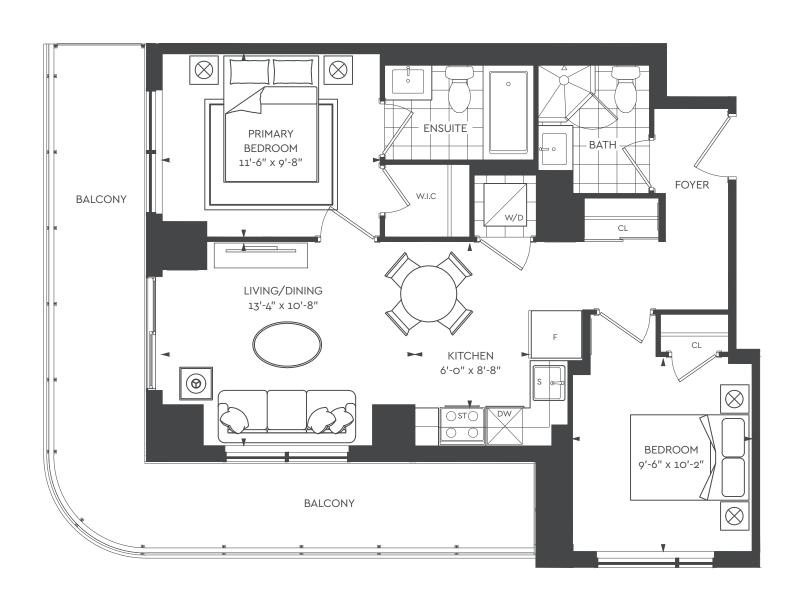


Without limiting the generality of the terms and conditions of the agreement of purchase and sale, Purchasers are advised that all prices, figures, sizes, plans, specifications and information, including without limitation the size, location, design and layout of windows, doors, walls, fixtures, closets, structures, appliances (if any), and the balcony are subject to change without notice to the Purchaser in order to comply with site conditions, municipal or governmental, structural, or architectural requirements, or for any reason at the sole, unfettered and absolute discretion of the Vendor. Units on lower floors may have less floor space due to thicker structural members, mechanical rooms, etc. while units on higher floors may have more floorspace. Bulkheads may not be shown on this plan and may be located in areas of the Unit as required for venting and mechanical systems. All areas and stated dimensions are approximate. Actual usable floor space, living area and square footage may vary from stated floor area. All illustrations are artist's concept only. Furniture is depicted for illustration purposes only & are not included. The unit shown may be the reverse of the unit purchased. The exact location of any balcony (if applicable) in relation to the unit layout may differ from that shown. The locations of the building and units shown are approximate only and are subject to change without notice to the Purchaser. E. & O.E. OCTOBER 2022

**2**L

UNIT TYPE: 2 BEDROOM SUITE AREA: 756 sq.ft.
OUTDOOR AREA: 218 sq.ft.
TOTAL AREA: 974 sq.ft.







Level 29-35

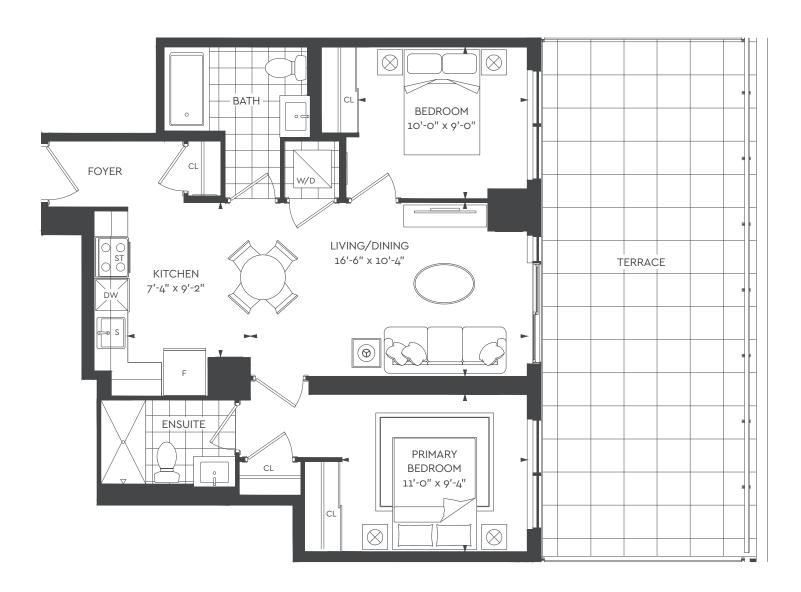




## **2M**

UNIT TYPE: 2 BEDROOM SUITE AREA: 811 sq.ft. OUTDOOR AREA: 377 sq.ft. TOTAL AREA: 1,188 sq.ft.









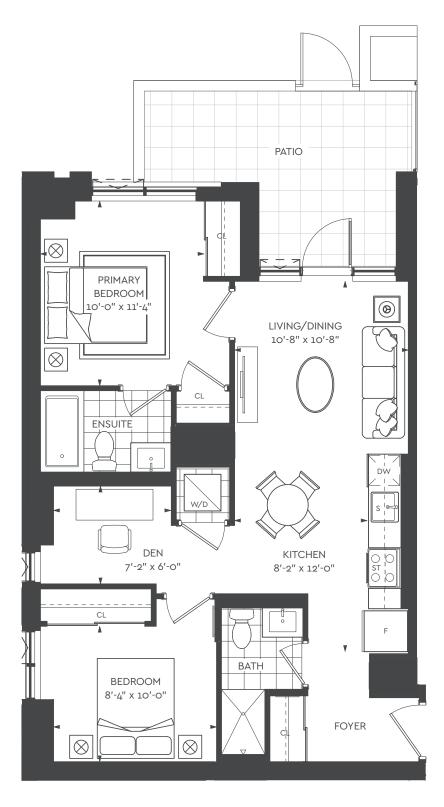


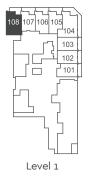
## **2A+D**

UNIT TYPE: 2 BEDROOM + DEN

SUITE AREA: 851 sq.ft.
OUTDOOR AREA: 138 sq.ft.
TOTAL AREA: 989 sq.ft.









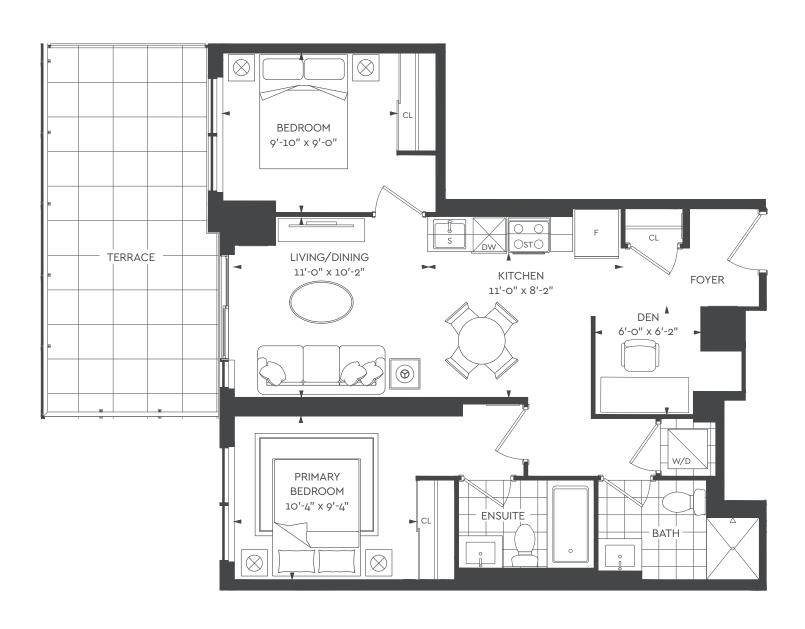


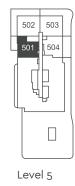
## 2B+D

UNIT TYPE: 2 BEDROOM + DEN

SUITE AREA: 821 sq.ft.
OUTDOOR AREA: 195 sq.ft.
TOTAL AREA: 1,016 sq.ft.











## 2D+D

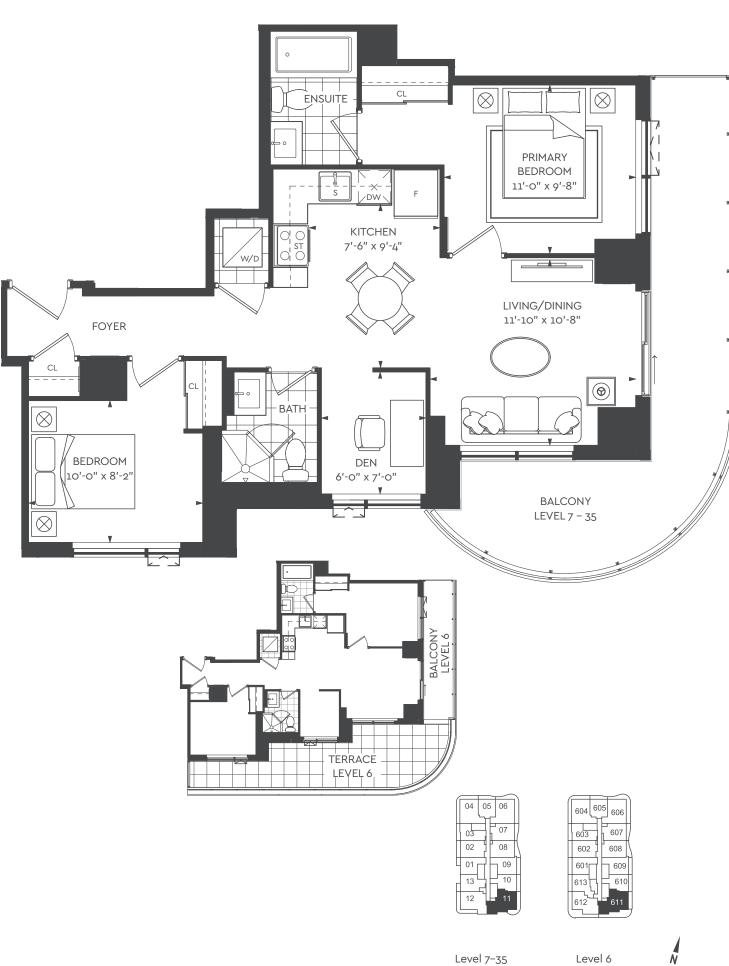
UNIT TYPE: 2 BEDROOM + DEN

 SUITE AREA:
 805 sq.ft.

 OUTDOOR AREA:
 179-367 sq.ft.

 TOTAL AREA:
 984-1,172 sq.ft.







Without limiting the generality of the terms and conditions of the agreement of purchase and sale, Purchasers are advised that all prices, figures, sizes, plans, specifications and information, including without limitation the size, location, design and layout of windows, doors, walls, fixtures, closets, structures, appliances (if any), and the balcony are subject to change without notice to the Purchaser in order to comply with site conditions, municipal or governmental, structural, or architectural requirements, or for any reason at the sole, unfettered and absolute discretion of the Vendor. Units on lower floors may have less floor space act due to thicker structural members, mechanical rooms, etc. while units on higher floors may have worse floorspace. Bulkheads may not be shown on this plan and may be located in areas of the Unit as required for venting and mechanical systems. All areas and stated dimensions are approximate. Actual usable floor space, living area and square footage may vary from stated floor area. All illustrations are artist's concept only. Furniture is depicted for illustration purposes only & are not included. The unit shown may be the reverse of the unit purchased. The exact location of any balcony (if applicable) in relation to the unit layout may differ from that shown. The locations of the building and units shown are approximate only and are subject to change without notice to the Purchaser. E. & O.E. OCTOBER 2022

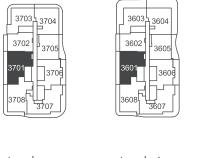
## 2E+D

UNIT TYPE: 2 BEDROOM + DEN

SUITE AREA: 944 sq.ft.
OUTDOOR AREA: 196 sq.ft.
TOTAL AREA: 1,140 sq.ft.















## 2G+D

UNIT TYPE: 2 BEDROOM + DEN

 SUITE AREA:
 785 sq.ft.

 OUTDOOR AREA:
 176-207 sq.ft.

 TOTAL AREA:
 961-992 sq.ft.



